




www.LawMemorial.org/FatalitiesReport **Contact:** info@nleomf.org



ccording to preliminary data compiled by the National Law Enforcement Officers

Memorial Fund, as of June 30, 2018, 73 federal, state, and local law enforcement officers have died in the



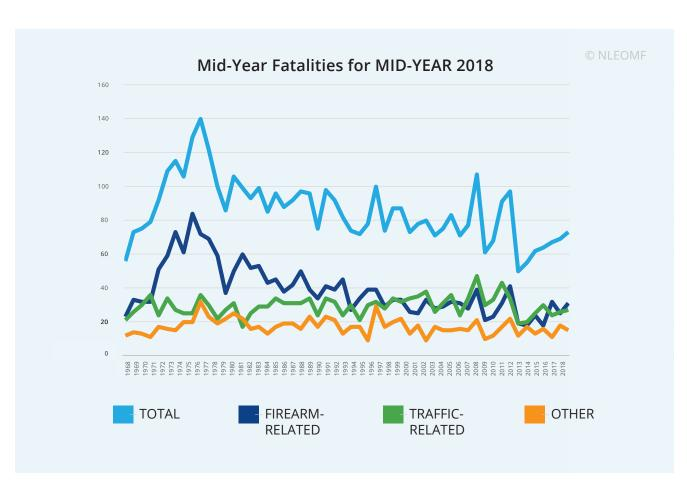
END OF WATCH: April 27, 2018

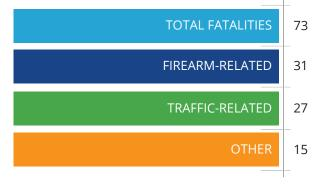
Police Officer Jesus Cordova was shot and killed while attempting to apprehend a carjacking suspect.

line of duty this year, increasing seven percent over the 65 officers killed during the same period last year.

Firearms-related fatalities are the leading cause of officer deaths, with 31 officers killed thus far in 2018. This represents a 24 percent increase over the 25 officers killed in firearms-related incidents during the same period last year.

Twenty-seven peace officers have been killed in traffic-related incidents this year, increasing four percent, compared to 26 deaths during the same period last year.





Fifteen officers died as a result of other causes during the same reporting period in 2018, seven of which were job-related ailments where officers collapsed or

suffered a cardiac event. Six officers died as a result of an illness contracted during the 9/11 rescue and recovery efforts, while one officer was beaten to death and one officer drowned.

Sixty-eight fallen officers were male and five were female. Their average age was 39 years, with 11 years of service. On average, each officer left behind two children.

The data and statistics contained in this report are preliminary and do not represent a final or complete list of individual officers who will be added to the National Law Enforcement Officers Memorial in 2019..



Firearms-Related Fatalities

Firearms-related fatalities were the leading cause of law enforcement deaths during the first half of the year. Thirty-one officers were shot and killed during the first six months of 2018 compared to 25 during the same period in 2017. Of the 31 firearms-related cases, eight involved attempting arrests and six involved officers responding to a domestic disturbance or domestic-related incident. Three officers were shot and killed while investigating a disturbance call and suspicious persons or vehicles. Two officers were killed while serving arrest warrants, conducting investigative activities, or handling prisoners. One officer fatality was during a burglary call and one officer fatality circumstance is currently unknown.

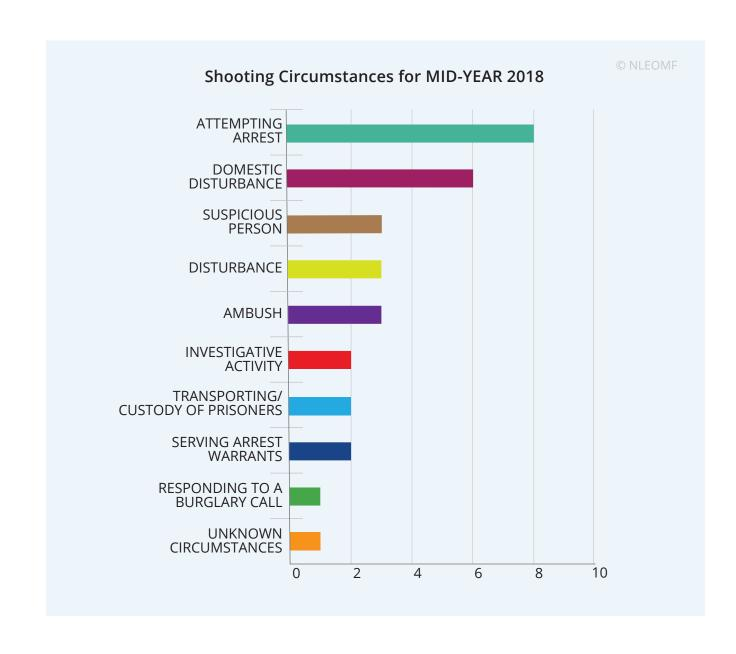
Three of the 31 cases involved an ambush-style attack carried out upon unsuspecting officers.


Handguns were the leading type of firearm used in fatal shootings of law enforcement officers in the first half 2018. Of the 31 officer fatalities, 13 officers were shot and killed with a handgun. Four officers were killed with a rifle, two officers were shot and killed

with their own weapon, and one officer was killed with a shotgun. The type of firearm used in the remaining eleven fatalities is still being researched.

Of the 31 firearms-related fatalities in the first half of 2018, nine were shot and killed in February, the most of any other month. Six officers were shot in both March and April. Five officers were shot in January, three were shot in May, and two were shot in June.

AVERAGE FIREARM-RELATED FATALITIES BY DECADE		
1960's	32	
1970's	63	
1980's	44	
1990's	34	
2000's	29	
2010's	27	



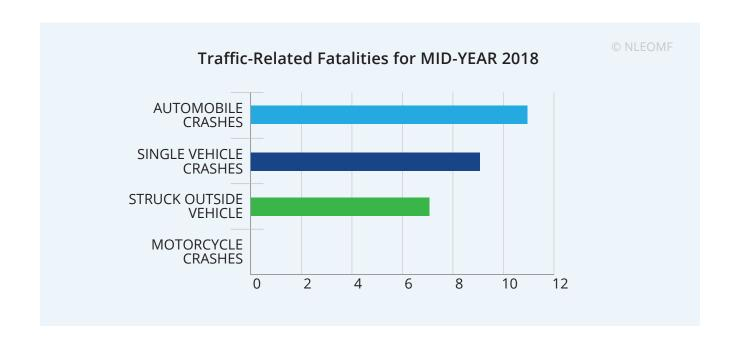


Traffic-Related Fatalities

Traffic-related fatalities rose slightly in the first half of 2018. There have been 27 traffic-related incidents in 2018, compared to 26 over the same period last year, a 4 percent increase. Multiple-vehicle automobile crashes are the leading cause of traffic-related fatalities with 11 thus far in 2018 — increasing 10 percent over the same period last year. Seven were struck while outside of their vehicle.

Of the 20 automobile crashes in the first half of this year, nine were single-vehicle crashes compared to 10 at the same time in 2017, representing a 10 percent decrease.

AVERAGE TRAFFIC-RELATED FATALITIES BY DECADE		
1960's	25	
1970's	27	
1980's	30	
1990's	29	
2000's	33	
2010's	28	



Compared to the average number of traffic-related fatalities per decade, 2018 ranks below the past 10-year average (2000-2009). In the prior decade, nearly 33 officers were killed on average in the first

half of a given year. Since the 1960s, traffic-related fatalities have increased, even as overall law enforcement fatalities have been decreasing.




END OF WATCH: May 21, 2018

Police Officer Ayrian Williams was killed in a single vehicle crash while responding to assist another police officer.



END OF WATCH: April 27, 2018

Police Officer Charles Whites succumbed to injuries sustained while directing traffic. Officer Whites was struck by an impaired driver.

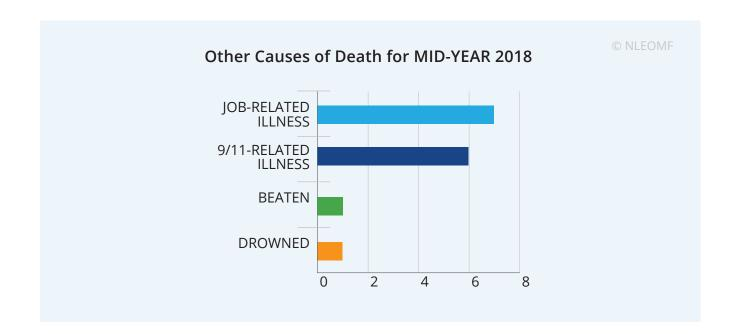


Other Causes of Officer Deaths

During the first half of 2018, fifteen officers died from job-related illnesses and causes other than firearms- or traffic-related incidents, compared to 18 officers who died as a result of other causes during the first half of 2017.

In the first half of this year, seven of the 15 job-related illnesses were reported to be heart attacks or the officer suffered

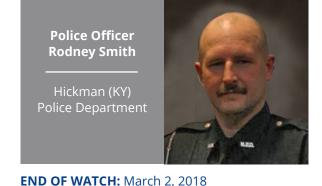
FATALITIES BY DECADE		
196	0's 13	.3
197	0's 23	3
198	0's 18	3
199	0's 19	9
200	0's 19	9
201	0's 23	3



some other type of cardiac event. Six officers died as a result of illnesses contracted during the heroic 9/11

END OF WATCH: February 26, 2018
Sergeant Mark Baserman succumbed to injuries sustained from an assault by an inmate.

rescue and recovery operations, one officer was beaten to death, and one officer drowned.



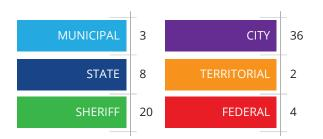
Police Officer Rodney Smith drowned when his patrol car was washed into a flooded field.

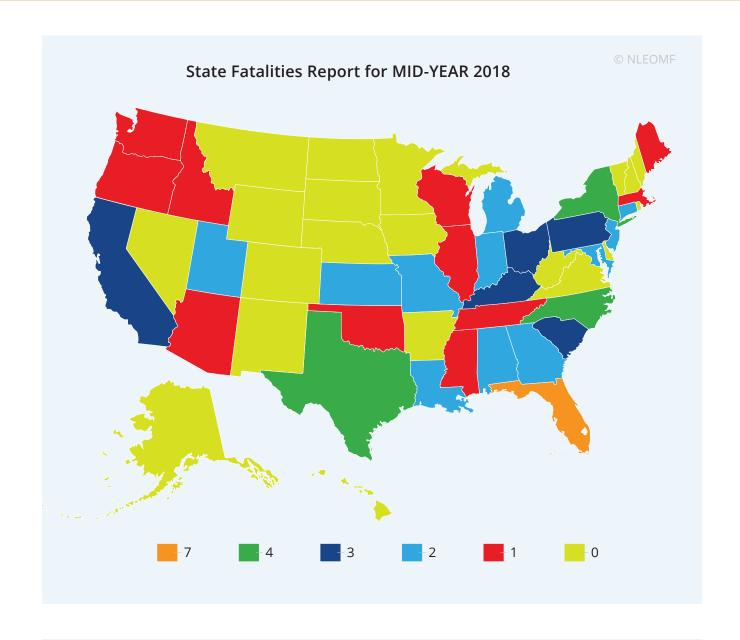


Officer Fatalities Mid-Year 2018: Demographics

In the first half of 2018, seven officer deaths were from the state of Florida and four officers died from the states of New York, North Carolina, and Texas. There were three officer deaths, each from the states of California, Kentucky, Ohio, Pennsylvania, and South Carolina. Four federal officers and two territorial officers were also killed in 2018. Eleven states lost two officers and 11 states lost one officer in the first half of 2018. Eighteen states and the District of Columbia did not lose an officer in the first half of this year. Sixty-eight fallen officers were male and five were female. Their average age was 39 years, with 11 years of service. On average, each officer left behind two children.

NUMBER OF DEATHS BY JURISDICTION



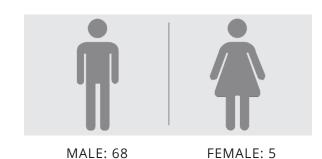


ZERO NUMBER OF DEATHS IN

18

STATES AND THE DISTRICT OF COLUMBIA

NUMBER OF DEATHS BY GENDER



DEMOGRAPHICS OF FALLEN OFFICERS



